2024-2025 STUDENT REGISTRATION INSTRUCTIONS

Welcome to Weld RE-5J School District!

Whether you are a returning family or a new family, we are so excited to have you join us the 2024-2025 school year. Please follow the instructions in this document to guide you through the registration process. Please don't hesitate to contact us with questions.

1.

For EXISTING FAMILIES with students already enrolled or adding a new family member. Please go through your Parent Portal Account.

If you don't remember how to access your infinite campus parent portal please contact your school secretary or Marcia at 970-587-6811 or Rebecca at 970-587-6396.

For NEW FAMILIES registering for Weld RE-5J Schools.

Go to weldre5j.org, scroll down to the news section and select the student registration/enrollment box. Then click on the "New Student(s) Registration/Enrollment" link.

Select your language preference and then select either "Start New" or "Return to Saved Registration." Then click on "Next."



Choose which school year you are registering for and click on "Next."

What are you registering for?	Infinite Campus 0 English Espanol	nline Registration		
22-23	21-22	ring for?		

Fill in all fields requiring information and click on "Begin Registration."

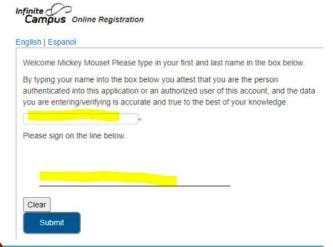
Please complete the information below to begin the registration pro	cess.
Registration Year	
22-23	
Parent/Guardian First Name	
1	
First Name is required	
Parent/Guardian Last Name	
Date of Birth (MM/DD/YYYY)	
month/day/year	
Email Address	
user@example.com	
Student Previously Attended this District	
•	
Please type the letters you see displayed in the image below	
1	
INGIZEIX	



Please make note of your application number and hit "Confirm."



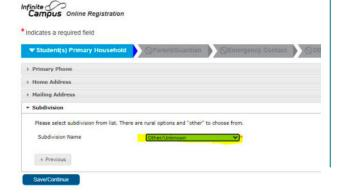
Type your name in the first box and then sign in the second box. Click "Submit" to continue.



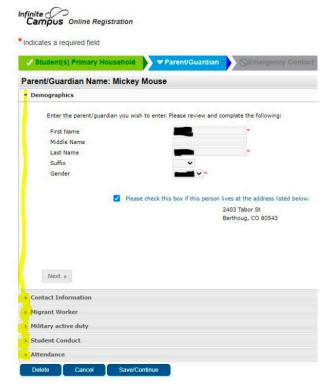
Please read through all the needed information.



Please fill out all required fields in each pleat for the first tab. Making sure to click on "Save/Continue" on each pleat to move to the next one. If you don't know your subdivision please select "Other/Unknown."



Once the first tab is completed, it will move you onto the next tab. This will have its own pleats that will need to be filled out as well. Remember to hit the "Save/Continue" button to always move to the next step.



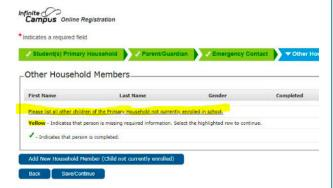
You must have at least one emergency contact entered to continue with your online registration.





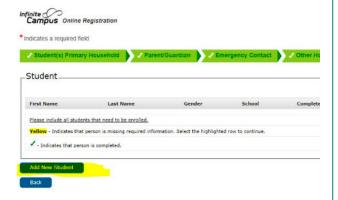


Please list all other children in the household that are not enrolled or going to be enrolled in school.



12.

On this tab please click on "Add New Student" to enter your child(ren's) information for enrollment.



13.

Please fill out all required fields on each pleat, using the "Next" button to move forward.



14.

WOOHOO! Click on "Submit" and you are done with your online registration.



THANK YOU!